

MG-1

Manufacturing Flexibility
Maximum Versatility
Multiple Setups



Contents

MG-1

	page
Introduction	3
MG-1	4-5
Key Standard Features	6-8
Example of Mounted Components	9
Options and Accessories	10-11
Production Enhancements	12
Advanced Manufacturing Suite 2.0	13-14
Manufacturing Flexibility	15
Standard & Optional Features	16
Specifications	16



Introduction



Offering the ultimate in multifunctionality, the MG-1 delivers a perfect balance between high mix and high accuracy. Placement capabilities range from 01005 and large, fine-pitch QFPs to tall components and odd form parts.

Thanks to its high precision single placement beam that carries 8 independent

Z-Servo controlled heads, the MG-1 provides the perfect balance of chip and IC shooting. With chip placement speeds of 24,000 cph, and IC speeds of 10,000 ICs per hour, there is nothing the MG-1 cannot handle.

The MG-1 uses a Graphical User Interface to maximize ease of operation under Windows XP™ control. The MG-1 also allows for up to 96 smart feeders, or 160 Twin Tape Feeders, along with stick, bulk and many new tray feeding solutions holding up to 60 trays in quick change magazines. The smart feeders are equipped with the latest RFID technology to speed up and simplify machine setup, and to provide a real-time component inventory check. At the same time, feeder indicators provide the operator with all the essential information regarding the feeder status.



The ultimate solution if versatility and flexibility are your priorities

17.4K / 24K cph (IPC 9850 / Rated)

01005 - 45 mm sq. (1.8" sq.) Fine Pitch

Max Component Height: 15 mm

Accuracy: 30 Microns @ 3 Sigma

100 mm (4") Long Connectors

Max 96 Reels & 60 Trays

Standard Board Size (*L x W*): **460 mm x 440 mm** (18" x 17.2")

Optional Board Size (*L x W*): **500 mm x 570 mm** (19.7" x 22.4")

Centralized Network Database

On-Machine Inventory Tracking


Remote Diagnostics

Standard Heads (SF)

- 8 in-line Z servo controlled heads for high-speed IC mounting
- CSPs can be placed continuously in sets of eight

High Resolution Digital Camera

8 in-line multi-heads move non-stop over the camera



Flying Nozzle Change Heads (FNC)

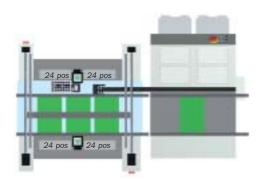
- Four of the eight heads are equipped with nozzle exchange on the-fly
- FNC occurs during return to next pick position
- FNC component range: 01005 through S020



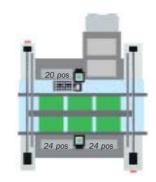
OR



Machine Top Views



Optional Double Shuttle Tray Sequencer



Optional Single ATSTray Feeder



Optional Dual ATSTray Feeder

Feeder Exchange Trolley


- Facilitates fast production run changeover
- Allows offline setup and verification
- Automatic cable and air connection
- Heavy duty pneumatic cylinders lift feeder plate
- Self aligning mechanism provides optimal pick reliability

Nozzle Station

- 32 position nozzle station
- 6 nozzle types cover the complete component range
- Custom nozzle positions available




Nozzles on FNC Heads



MG-1 Key Standard Features ...

1 High-Rigidity Frame

- High precision monocoque frame
- Computer aided structural analysis and years of experience
- Unsurpassed stability for optimal placement accuracy



2 Three Stage Conveyor

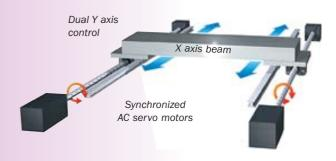
- Double segment PCB conveyor belts make it possible to transport two PCBs independently from each other
- Substop, two Main stops and Exit stop
- Substop and Exit stop provide buffer function
- Pick process begins before board is fixed (precede pick)



- Double independent board clamp and push-up system
- Stable board positioning for maximum placement accuracy
- Minimizes board warpage
- Eliminates the need for tooling holes in the board
- Allows component mounting to the extreme edge of the board

5 Extremely Rigid Dual Drive

- Dual synchronized Y axis motors
- NSK guide rails and ball screws for maximum durability
- AC servo motors for minimum maintenance
- Selectable X / Y axis speed per component type



6 Common Feeders

- Smart Feeders CLi/CL for legacy compatibility
- Smart Feeders ITF for compatibility with AX, AQ, FCM, ACM
- Single handed operation for fast setup
- Alternate feeder pick-up for maximum uptime





4 Automatic Conveyor Width Adjustment

- Mounting program initiated adjustments for fast changeover
- Servo controlled board width adjustment



Automatic Board Thickness Compensation

- Servo controlled board support
- Magnetic support pins for easy re-configuration
- Mounting program initiated adjustments for fast changeover

... For Outstanding Flexibility

7 User Interface

- Standard front and rear side, user interface flatscreen and operation panel
- Optional flat panel touchscreen display




8 Feeder Lock Verification

- Lasers ensure proper attachment of feeders
- Helps prevent downtime
- Improves pick performance



11 Fiducial Recovery Function

- Operator can "teach" location of damaged fiducial
- Eliminates the need to remove and clean the board



 Keeps production running even through marginal boards

12 Automatic Nozzle Exchange Station

- 32 position nozzle station
- 6 nozzle types cover the complete component range
- Custom nozzle positions available



Feeder Indicators

- Provides information about feeder status with multi color LEDs
- Facilitates easy setup
- Decreases feeder setup time



13 Nozzle Cleaning Station

- Automatic cleaning of Nozzles with air
- Preventive maintenance
- Increased pick and mount performance



10 Fiducial Camera

- Multi angle white and IR illumination for any PCB material
- Recognizes regular fiducials or artwork
- 4 point fiducial correction
 - compensates for distorted boards
- Bad mark recognition and teaching

14 Double Board Support System

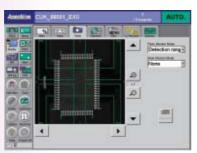
- Decreases board transfer time by half
- 190 mm long board maximum



MG-1 Key Standard Features For Outstanding Flexibility

15 High-Resolution Digital Line Array Camera

- Mounting accuracy for 01005: 50 micron
- Mounting accuracy for QFP: 30 micron
- Multi-angled side illumination for any component background
- Automatic detection of any missing balls or damaged leads



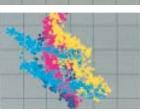


QFP image with multi-angle illumination on line array camera

17 Accuracy Enhancing Features

- Gantry Mapping compensates for localized nonlinearities
- Automatic Temperature
 Feedback adjusts for
 temperature variations



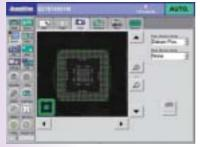



18 On-Machine Program Generation

- Teach mount locations using fiducial camera
- Computer guided placement verification for first article run
- Import mount and package data via "CAD-to-CAD" utility
- Create vision files directly in user interface
- Machine resident optimization package

16 New Vision System

- High-speed image processing
- Camera vision compensates for off-center picking (adaptive pick-up)
- Comprehensive library of component vision files
- Sophisticated editor to program irregular ball/bump patterns





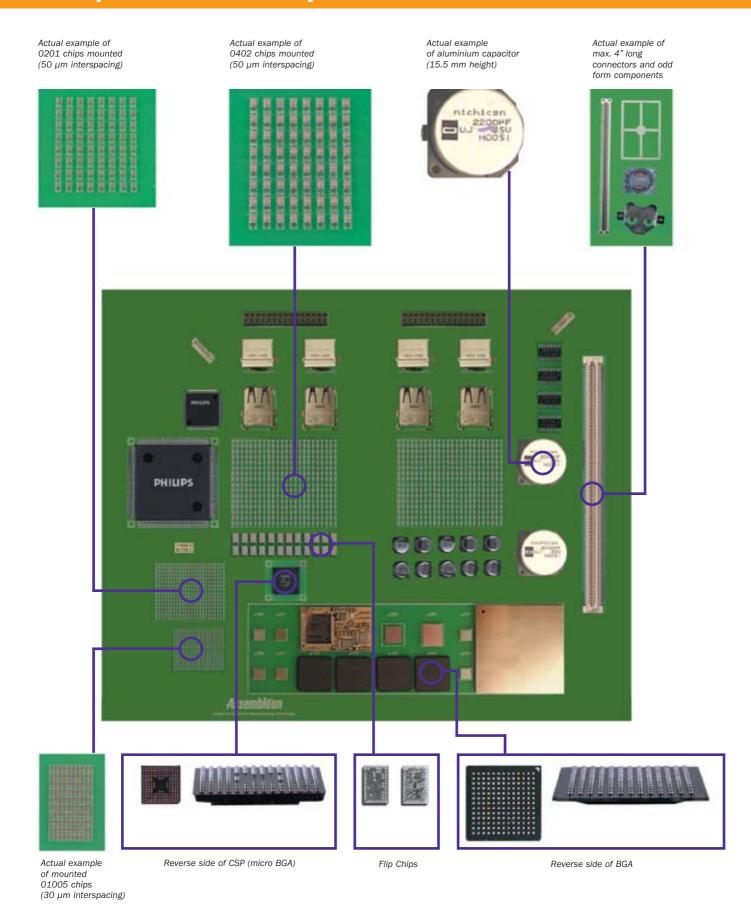
BGA image with side illumination on line array camera

19 Intuitive Graphical Windows XP User Interface

- Intuitive graphics simplify operation
- Easy to navigate
- User defined password for multiple users
- Multi language support
- Easily networkable
- Program while running
- Management Information System (MIS) to gather production history data



Example of Mounted Components



Options and Accessories

Internal Tray Feeder

- For one or two trays
- Mounted inside work envelope of machine
- No impact on number of



Strip Component Feeder

- For many small strips of components
- Mounted between rear feeder bar and rear conveyor rail
- Significantly increases number of unique components on the machine



Single ATS Tray Feeder

- Mounted on rear side of machine
- Holds a maximum of 2 x 15 trays / unit
- No impact on board width
- Mounting heads pick directly from trays



Dual ATS Tray Feeder

- Mounted on rear side of machine
- Holds a maximum of 4 x 15 trays / unit
- Maximum board width is 330 mm (13")
- Mounting heads pick directly from trays




Double Shuttle Tray Sequencer

- 4 x 15 trays / unit
- Tray replenishment on-the-fly
- Built-in inspection conveyor
- No impact on board width or feeder slots




Double Shuttle Traverser

- Two components per shuttle head
- Transposes tray components to temporary station in the mounting machine
- Eliminates waiting time for component pick-up




QFP Recovery Conveyor

- Components rejected by vision system accumulate on conveyor belt for inspection
- Available in pneumatic and ITF versions



Tray Magazine

- Allows offline setup of trays
- Easily exchangeable
- Can hold max. 15 pallets



Second Line Array Camera

- Mounted in rear between two 24 position feeder bars
- Improves output for components picked from rear feeders




Side View Camera

- Improving pick and mounting reliability
- Detecting component presence and orientation at the nozzle in Z direction
- Especially for small components
- In combination with the line array camera
- No effect on recognition time



3D Vision System

- Measures the coplanarity of QFPs and BGAs
- Cost effective 3D vision system solution
- Checks coplanarity on-the-fly



CL/CLi Tape Feeders

- Pneumatic indexing
- For 8 72 mm tapes
- 15" reel holders
- Easy pitch change
- Optional RFID intelligence



ITF Tape Feeders

- Electrical indexing
- For 8 56 mm tapes
- 13" reel holders (15" optional)
- Easy pitch change
- Tape holder allows easy tape splicing



Twin Tape Feeders

- Electrical indexing
- DTSS™ (Dual Tape Single Slot)
- Two 8 mm tapes in one feeder slot
- Easy pitch change
- Tape holder allows easy tape splicing
- Effectively doubles number of unique 8 mm components

Vibratory Feeders

- Occupies 5 or 6 feeder slots
- Number of component lanes depends on component type
- Available in pneumatic and ITF versions
- Example shown with blank top plate with cut tubes for maximum setup flexibility

Stick Feeders

- Available in pneumatic and ITF versions
- Belt and vibratory feeder available
- Number of component lanes depends on component type



Bulk Feeder

- Occupies one 8 mm feeder slot
- Automatic component detection
- Hopper mechanism provides reliable component supply
- Environmentally friendly
- Replenishment on-the-fly



Feeder Exchange Trolley

- Facilitates fast production run changeover
- Allows offline setup and verification
- Automatic cable and air connection
- Heavy duty pneumatic cylinders lift feeder plate
- Self aligning mechanism provides optimal pick reliability

Splicing Tool

- For 8 56 mm tapes
- Provides reliable tape connection
- Minimizes production



Feeder Storage Cart

- Stores up to 100 tape feeders
- Includes feeder stand for tape loading
- Available in CL / CLi and ITF versions



Touch Screen Interface

- Available for front and rear side
- Graphical user interface for easy learning and operation



Custom Nozzles / Grippers

- Any variety of components can be picked and placed
- Vacuum nozzles and gripper nozzles can be designed
- Custom automatic exchangeable or on-the-fly nozzles available



Multi-Language Support

- Many languages supported
- All user interface elements presented in native languages, including help screens
- English, Spanish, German, French, Japanese, Chinese, Russian, Italian and many more







Production Enhancements



Smart Feeders

- For compatibility with AX, AQ and FCM:
 - Smart ITF feeders
- For compatibility with legacy systems:
 - Smart CLi feeders
- Assures foolproof setup of jobs, offline & online
- Component Meter monitors component quantities in real time
- Pre-Empty warning: allows timely operator alerts when feeders are about to run empty. Operator feedback:
 - Amount of production time left
 - Number of components left
 - Number of boards left that can still be produced

Adaptive Feeder Trolleys

Preserves your feeder Investment

- Allows easy migration to the MG-1 platform by utilizing your existing third party feeders
- When third party feeders wear out, convert your adaptive feeder trollies to accept new Assembléon feeders



Example with vendor "A" feeders



Example with vendor "B" feeders

Mission Control

- Remote diagnostics of pick & place equipment
- Allows Assembléon to monitor up-time and performance of your manufacturing equipment
- Allows skilled engineers to remotely take control of your machine and diagnose issues



Label Feeders

- Hover-Davis label feeder attaches directly to feeder bar
- Available in pneumatic and ITF versions

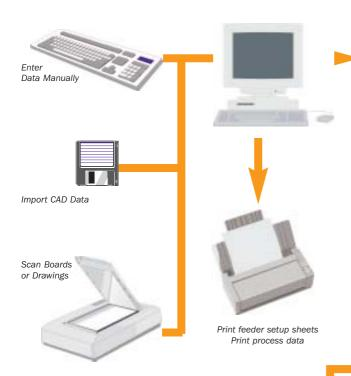




Flash Memory Programming

- Data IO Proline Roadrunner mounts directly to machine
- Allows just-in-time programming of flash memory prior to placement
- Reduces inventory of preprogrammed flash memory

Advanced Manufacturing Suite 2.0



Import

- Convert CAD data by using flexible importer tool
- Utilize Data Converter to convert programs of 3rd party pick and place machines
- Scan boards when no CAD data is available
 - Allows generation of placement files without teaching on a machine
 - Allows comparison of scanned board to CAD generated image

Optimization

- Single Machine Optimizer:
 - Generate optimal mounting sequence & feeder setup
 - Match required feeders to available feeders
 - Generate feeder setup sheets
- Line Balancing and data distribution for multiple machines
- Setup optimization (optimized feeder setup for multiple boards, common setup)

Communication with Machines

- Automatic program download to all machines
 - Ethernet LAN communication
 - RS232 communication
 - Floppy drive
- Automatically run production schedules without operator interaction (line control)

Machine Level

- Modify programs on machine to include last minute changes
- Teach mount locations using fiducial camera
- Create vision files directly in user interface
- Machine resident optimization package (data generator)
- Computer guided placement verification for first article run

Data Management

- Uploads MIS machine performance data:
 - iMonitor
 - Mission Control
- Store placement programs on network
- Improve data integrity by not storing data on individual machines
- Convenient operator access



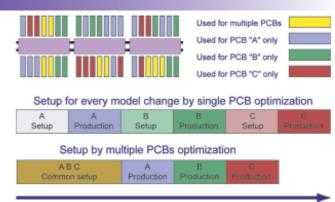
Central Component Database

- Share component library globally
- All MG-1 machines can be easily networked
- User can choose between machine resident library or centralized component library
- Change a vision file at one location and have it immediately available for all other machines

Multiple Setups

Setup Optimization

- Optimized feeder setup for multiple boards (common setup)
- Eliminates changeover time because all feeders for multiple boards are resident on machine(s)
- Optimize boards sequentially to reach common setup for all boards or optimize boards together by first combining CAD data of individual boards



Time



Offline Setup Verification

- Verification of feeder setup:
 - Scan barcode(s) on component reels
 - Smart feeders automatically verify match between component ID and corresponding feeder slot
- Component Meter tracks component quantities
 - Scan and store component quantities
 - Track component usage in real time
 - Print barcode representing remaining component quantity for future reel use

Offline Electrical Component Verification

- Verifies component values electrically
- Done offline to eliminate production impact
- Can verify R, C, & L components



Offline Vision Preparation Tool

- Generate vision files offline while machine is running
- Auto-Teach function
- Networkable to machine
- Guarantees 'no problem' first article run

Online Setup Verification

- Graphical feeder representation:
 - Feeder location
 - Feeder status
- Tracks component quantities
- Also tracks number of components in trays
- Guides feeder setup process



Pre-Empty Warning

- Monitors component quantities on all feeders in real time
- Operator feedback:
 - Amount of production time left
 - Number of components left
 - Number of boards left that can be produced before one or more feeders run empty



Manufacturing Flexibility

Feeder Exchange Trolley

- Facilitates fast production run changeover
- Allows offline set-up and verification
- Automatic cable and air connection
- Heavy duty cylinders self align feeder plate for optimal pick reliability
- Optional battery back-up enables feeder pitch verification offline
- Feeder positions
 - CLi: 24 positions
 - ITF: 20 positions



Compliant Auto SMT Tooling System

- Allows fast changeover by eliminating the need to move support pins or adjust their height
- Improves mounting quality by ensuring board flatness



Barcode or 2D Code Triggered Changeover

- Hawkeye or Omron 2D reader directly connected to machine
- Alternatively, a barcode reader can be used
- Reader initiates automatic program changeover




Example of 2D QR code

■ Fast changeover is achieved because no operator action is required

Automatic Board Width & Board Thickness Adjustment

- Conveyor width and board support are servo controlled
- Mounting program initiates adjustments for fast changeover
- No operator action required



Board Clamping

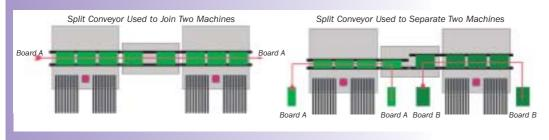
- Eliminates the need to move board location pins
- Reduces board cost by eliminating the need for board location holes



- Allows for robust board fixation
- By "sandwiching" the board (= clamping the board on top and bottom), the chance for warpage is minimized

Turn One Production Line Into Two Lines with a Split Conveyor!

Allows a line to function as one continuous line or as two separate lines





Standard & Optional Features

Specifications

Machine Mod	el	MG-1 SF/FNC
Recognition	Line Array camera	•
system	Second line Array camera	
	3d Vision System	
	Side View System	
	Nozzle exchange station	•
	Special order nozzles	S
	Fiducial camera	•
Feeding	Smart Tape Feeder interface CLi	
•	Smart Tape Feeder interface ITF	
	Bulk Feeder	
	Stick Feeder	
	Double Shuttle Tray Sequencer	
	Reject station	
	Single ATS Tray Feeder	
	Dual ATS Tray Feeder	S
	Feeder Indicators	•
	Feeder Exchange System (FES 24)	
PCB	Main Stopper	•
positioning/	Nozzle Cleaning Station	•
transport	Double independent Z servo controlled	
	Push Up Plate	•
	Double independent Board Clamp System	•
	Entrance Sub Stopper	•
	Exit Sub Stopper	•
	Automatic Width Adjustment	•
	High Speed soft-stop conveyor	•
	Reverse transfer Right to Left	
	Ceramic PCBs	
	Special sized PCBs	
Safety	Feeder Floating Detection	•
outery	Conveyor Entrance/Exit covers	•
	Safety cover for feeder exchange	•
	Dummy Feeders	•
	Safety specifications according CE standards	•
	Spare parts kit + tools	•
	SMEMA kit	•
	Front and rear anti-static covers	•
	Signal tower + warning buzzer	•
Software	Windows XP Graphical User interface	•
	Operating monitor flat screen front & rear side	•
	Operating monitor touch screen front & rear side	
	Operation panel front & rear side	•
	Multiple Accuracy Compensation System	•
	Fiducial Recovery function	•
	Bad Mark / Master Mark Sensing	•
	Online teaching	•
	Adaptive Pick	•
	Alternative Feeder Function	•
	Self production control	•
	Variable XY axis speed per component	•
	Online Help function	
	Management Information System	
	Template (pattern matching)	
	Automatic rework cycle	
	Online data generator	
	Chandard C Ontinnal C Changial and an	

Machine Model	MG-1
Optimal output per hour	24,000
IPC-9850 output per hour	17,400
Placing accuracy at 3 Sigma	30 micron
Alignment principle	Line array
Footprint (L x W)	1650 x 1562 mm
Min. component size	01005
Max. component size	45 x 100 mm
Max. component height	15 mm
Nozzle exchange for MG-1 FNC	automatic and on-the-fly nozzle exchange
Nozzle exchange for MG-1 SF	automatic nozzle exchange
Min. board size (L x W)	50 x 50 mm
Max. board size (L x W) Optional board size (L x W)	460 x 440 mm 570 x 500 mm
Board thickness	0.4 to 4.0 mm
Tape feeding positions (8 mm)	96
Other feeder options	tape, stick, tray tube, waffle pack, etc
Feeder trolleys	tape feeder trolley

© Assembléon 2005 All rights are reserved. Reproduction in whole or in part is prohibited without the prior written consent of the copyright owner. The information presented in this document does not form part of any quotation or contract, is believed to be accurate and reliable and maybe changed without notice. No liability will be accepted by the publisher for any consequence of its use. Publication thereof does not convey nor imply any license under patent or other industrial or intellectual property rights. Printed in The United States. Date of release: September 2005. 9498.392.0027.1

www.assembleon.com

THE AMERICAS

Assembléon Americas Inc. Tel: +1-770-751-4420

EUROPE

Assembléon Netherlands B.V. Tel: +31-40-272-2220

• = Standard □ = Optional S = Special order - = Not applicable

ASIA-PACIFIC

Assembléon Hong Kong Ltd. Tel: +852-2167-1000

